## IP68 Protected DC Fan with PWM and Tach Output

# <u>09</u>225VE-24Q (0-Type)



## **General Specifications**

**Motor Type:** 

DC Brushless Motor

**Motor Protection:** 

Auto Restart / Polarity Protection (Motor withstands reverse connection for positive and negative leads.)

**Insulation Resistance:** 

 $10M\Omega$  or over with a DC 500V Megger

**Dielectric Withstand Voltage:** 

AC 500V 1min or AC 700V 1sec

**Allowable Ambient Temperature Range:** 

 $-10^{\circ}$ C  $\sim + 70^{\circ}$ C (Operating)

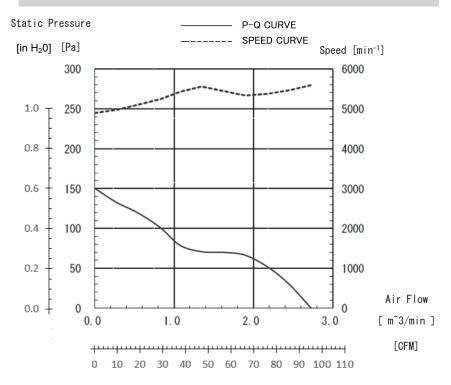
 $-40^{\circ}$ C  $\sim + 70^{\circ}$ C (Storage)

(non-condensing environment)



\*For reference only. Please see fan outline for details

#### **Characteristic Curves**



#### **Features**

- DC axial fan with outstanding P-Q performance, IP68 protection, PWM speed control, and tach output
- Vertically integrated manufacturing, with key components made in-house
- IP68 with highest level of protection from water/dust ingress and GR-487 salt fog compliant
- Outfitted with NMB precision machined stainless steel ball bearings for long life
- Ideal for applications such as EV chargers, PV inverters, telecom cabinets, small cell 5G network and many other outdoor applications

# **Life Expectancy L10**

40,000 Hours at 60 Celsius

\*Fan life expectation is based on free air operation at 60°C, rated voltage, and indoor benign lab environment

\*1: Values in Free Air

# **Specifications**

Rating Voltage	Operating Voltage	Current		Input Power		Speed	Max. Air Flow		Max. Static		Noise	Mass
		Avg	Max	Avg	Max				Pressure			
(V)	(V)	(A)*1	(A)*1	(W)*1	(W)*1	(min <sup>-1</sup> )*1	(CFM)	(m³/min)	(in H <sub>2</sub> O)	(Pa)	(dB)*1	(g)
24	14.0 to 27.6	0.38	0.49	9.12	11.76	5,600	96.4	2.73	0.60	150	51	150
	Voltage (V)	Voltage Voltage (V) (V)			Voltage Voltage $(V)$	Voltage Voltage Current Power Voltage (V) (V) (A)*1 (A)*1 (W)*1 (W)*1	Voltage Voltage Current Power Speed $Avg$ Max	Voltage Voltage Current Power Speed Max $(V)$ $(V)$ $(V)$ $(A)^{*1}$ $(A)^{*1}$ $(W)^{*1}$ $(W)^{*$	Voltage Voltage Voltage Current Power Speed Max. Air Flow $(V)$ $(V)$ $(A)^{*1}$ $(A)^{*1}$ $(W)^{*1}$ $(W)^{*1}$ $(W)^{*1}$ $(M)^{*1}$ $(M)^{$	Voltage Voltage Voltage Current Power Speed Max. Air Flow Power (V) (V) $(A)^{*1}$ $(A)^{*1}$ $(A)^{*1}$ $(W)^{*1}$ $(W)$	Voltage Voltage Voltage Current Power Speed Max. Air Flow Pressure (V) (V) (A)*1 (A)*1 (W)*1 (W)*1 (Min-1)*1 (CFM) (m3/min) (in $H_2O$ ) (Pa)	Voltage Voltage Voltage Current Power Speed Max. Air Flow Max. Static Pressure (V) (V) (A)** $(A)^{*1}$ $(A)^$

## IP68 Protected DC Fan with PWM and Tach Output

# 09225VE-24Q (0-Type)



#### **PWM** Specifications

# Fan Motor Fan Motor SC SC SC

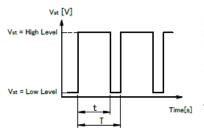
#### 1. PWM Control

 $Vst = Low Level (0V \sim 0.4V) \rightarrow Stop (On Duty 0\%)$ 

 $Vst = High Level (4.5V \sim 5.0V) \rightarrow Full Speed (On Duty 100%)$ 

Vst = Open → Full Speed

#### 2. PWM Duty & PWM Input Pulse



PWM Duty means that a ratio of high level time (t)/PWM Input Pulse(T).

 $(t/T) \times 100 : On Duty 0\% \sim 100\%$ 

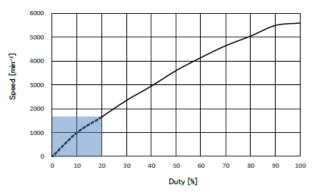
PWM Frequency f = 25[kHz]

#### 3. The condition for PWM control are as follows

- When you use this under PWM control, always be sure the motor's operation under practical mounting state. Fan motor may not start up caused by PWM control at very low speed condition.
- · To run at Rating Voltage
- Please use the start with Duty 20% or more at 25kHz.[At rated voltage input, Ambient temperature 25°C]

#### **PWM Characteristic Curve**

Reference PWM Duty VS Speed Conditions: at Rating Voltage, Vst=5.0V, f=25kHz, Ta=25°C



### **TACHO** Specifications

#### **Tachometer Signal**

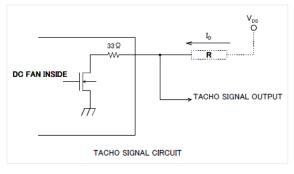
1. Output Circuit: Open Drain

2. Specification

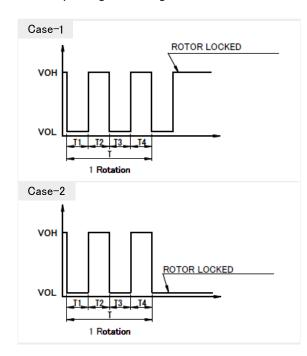
Absolute Maximum Ratings at Ta=25°C

 $V_{DS}max: +30V$ 

 $I_D max: 5mA[V_{DS}(sat)max=1.5V]$ 



Output Waveform: At Rated Voltage Output Signal Voltage



- 1) When the rotor is locked at VOH position of signal, signal keeps VOH position.
- 2) When the rotor is locked at VOL position of signal, signal keeps VOL position.
- 3) T=T1+T2+T3+T4=60/m=1 rotation

m: Fan Speed (min-1)

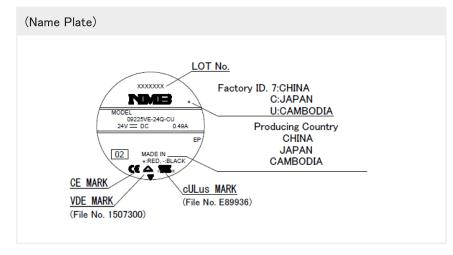
Tacho Duty Cycle=50%±10%

# IP68 Protected DC Fan with PWM and Tach Output

# 09225VE-24Q (0-Type)



#### **Outlines**



#### **Materials**

Casing: Plastic (Black UL 94V-0)
Impeller: Plastic (Black UL 94V-0)
Bearing: Stainless Steel Ball Bearing
Lead Wire: UL1430 AWG26 for
Red (+)

Red (+) Black (-) White (Tach) Brown (PWM)

